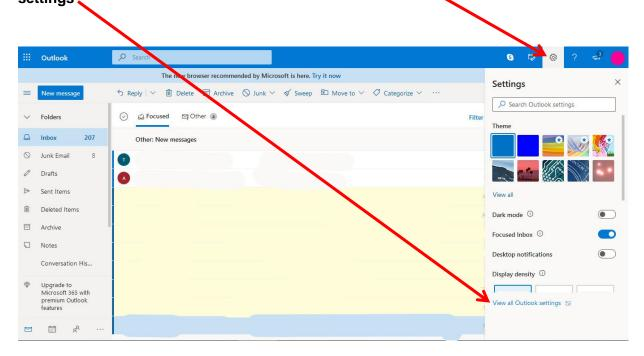
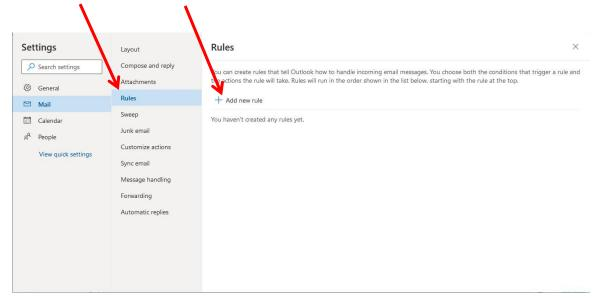
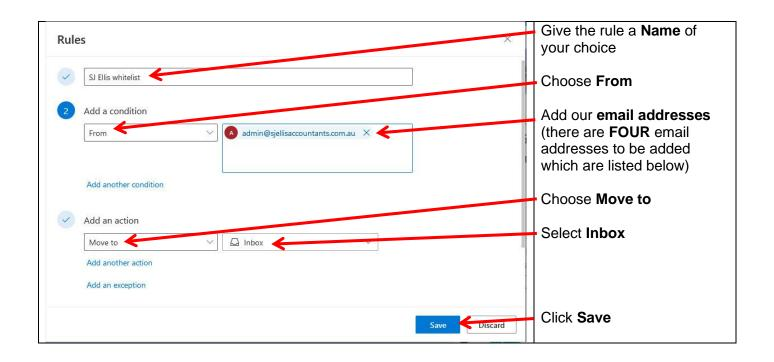
How to whitelist our email addresses in Hotmail

After logging into your Hotmail email account, click on the **Settings** icon and then select **View all Outlook settings**



Select Rules then Add new rule





Our FOUR email addresses to be added to the rule are:

admin@sjellisaccountants.com.au business@sjellisaccountants.com.au finplanning@thura.com.au steve.ellis6@gmail.com

This completes the process of adding our email addresses to the rule. You can now click out of this area.

Following the steps above should ensure that our emails go straight to your Inbox, not your Junk folder.